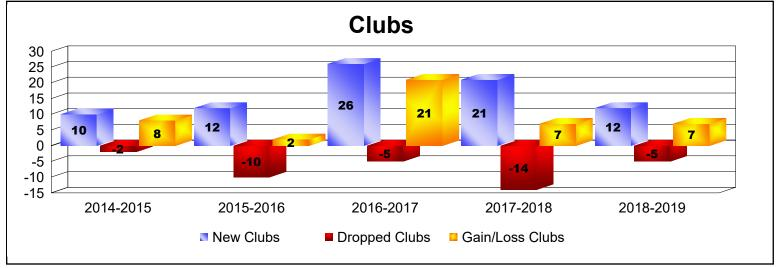
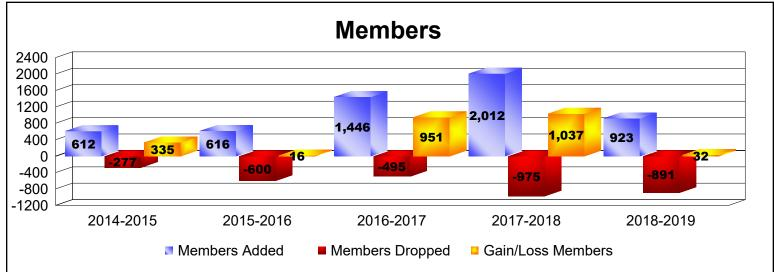
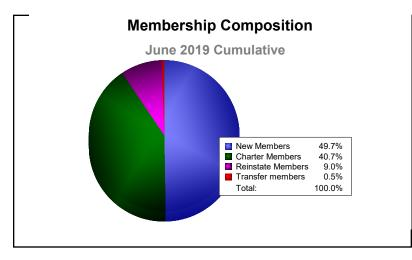
District 322 E

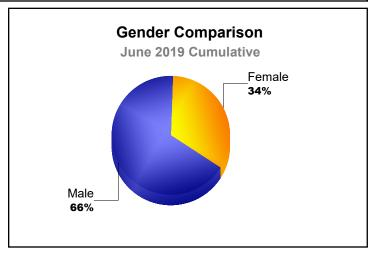
As of June 2019 Cumulative

Year	New Clubs	Dropped Clubs	Gain/ Loss Clubs	New Members	Charter Members	Reinstate Members	Transfer Members	Total Member Added	Total Members Dropped	Gain/ Loss Members
2014-2015	10	-2	8	295	297	14	6	612	-277	335
2015-2016	12	-10	2	178	363	72	3	616	-600	16
2016-2017	26	-5	21	562	792	87	5	1446	-495	951
2017-2018	21	-14	7	1224	682	91	15	2012	-975	1037
2018-2019	12	-5	7	459	376	83	5	923	-891	32
Average	16	-7	9	544	502	69	7	1122	-648	474









MBR0065 Page 1 of 1 10/23/2019 1:29:18PM